

For more on national trends in older populations, see the Census Bureau brief "The Older Population: 2020" at: https://www.census.gov/library/publications/2023/decennial/c2020br-07.html

The Kentucky: By the Numbers Data Series provides access to resources and county data to support local decision m	naking. The entire series is available at <u>httr</u>	<u>p://kybtn.ca.uky.edu</u> .
	County	<u>State</u>
Population Ages 65 and over	1,833	806,757
Percent of the Total Population that are Ages 65 and over	16.7%	17.8%
Population Ages 65 and over by Age Group		
Ages 65-69	623	267,508
Ages 70-74	497	216,819
Ages 75-79	337	154,491
Ages 80-84	167	92,064
Ages 85 and over	209	75,875
Distribution of Ages 65 and over by Sex		
Percent of Population Ages 65 and over		
Female	55.4%	55.0%
Male	44.6%	45.0%
Percent of Population Ages 85 and over		
Female	61.2%	64.1%
Male	38.8%	35.9%

These data are from the Census Bureau's 2023 Population Estimates.

Additional data are available at the Census Bureau's Population Estimates Program webpage at: <u>https://www.census.gov/programs-surveys/popest/data/tables.html</u>

Kentucky: By The Numbers is an Extension program in the Department of Community and Leadership Development at the University of Kentucky. For more information contact your local Cooperative Extension office or Dr. Julie N. Zimmerman, Professor of Rural Sociology, Department of Community and Leadership Development, 500 Garrigus Building, University of Kentucky, Lexington, KY 40546-0215. email: jzimm@uky.edu. The entire series is online at <a href="http://kybtn.ca.uky.edu">http://kybtn.ca.uky.edu</a>

#### Cooperative Extension Service

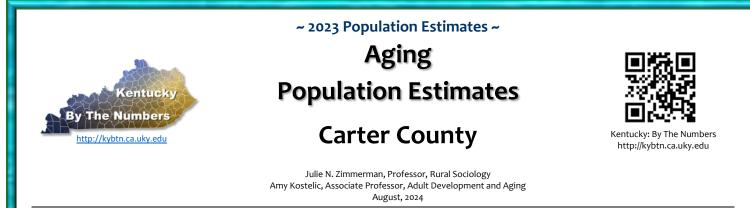
## MARTIN-GATTON COLLEGE OF AGRICULTURE, FOOD AND ENVIRONMENT

Educational programs of Kentucky Cooperative Extension serve all people regardless of economic or social status and will not discriminate on the basis of race, color, ethnic origin, national origin, creed, religion, political belief, sex, sexual orientation, gender identity, gender expression, pregnancy, marita status, genetic information, age, veteran status, physical or mental disability or reprisal or retaliation for prior civil rights activity. Reasonable accommodation of disability may be available with prior notice. Program information may be available in languages other than English. University of Kentucky, Kentucky State University, U.S. Department of Agriculture, and Kentucky Counties, Cooperating.



Disabilities accommodated with prior notification

Agriculture and Natural Resources Family and Consumer Sciences 4-H Youth Development Community and Economic Development



For more on national trends in older populations, see the Census Bureau brief "The Older Population: 2020" at: https://www.census.gov/library/publications/2023/decennial/c2020br-07.html

The <b>Kentucky:</b> By the Numbers Data series provides access to resources and county data to support local decision making.	The entire series is available at <u>http://kybth.ca.uky.eau</u> .	
	-	

	<u>County</u>	<u>State</u>
Population Ages 65 and over	5,339	806,757
Percent of the Total Population that are Ages 65 and over	20.2%	17.8%
Population Ages 65 and over by Age Group		
Ages 65-69	1,719	267,508
Ages 70-74	1,368	216,819
Ages 75-79	1,108	154,491
Ages 80-84	598	92,064
Ages 85 and over	546	75,875
Distribution of Ages 65 and over by Sex		
Percent of Population Ages 65 and over		
Female	53.6%	55.0%
Male	46.4%	45.0%
Percent of Population Ages 85 and over		
Female	57.0%	64.1%
Male	43.0%	35.9%

These data are from the Census Bureau's 2023 Population Estimates.

Additional data are available at the Census Bureau's Population Estimates Program webpage at: https://www.census.gov/programs-surveys/popest/data/tables.html

Kentucky: By The Numbers is an Extension program in the Department of Community and Leadership Development at the University of Kentucky. For more information contact your local Cooperative Extension office or Dr. Julie N. Zimmerman, Professor of Rural Sociology, Department of Community and Leadership Development, 500 Garrigus Building, University of Kentucky, Lexington, KY 40546-0215. email: jzimm@uky.edu. The entire series is online at <a href="http://kybtn.ca.uky.edu">http://kybtn.ca.uky.edu</a>

#### Cooperative Extension Service

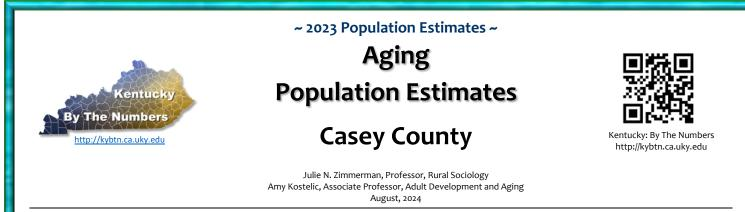
MARTIN-GATTON COLLEGE OF AGRICULTURE, FOOD AND ENVIRONMENT

Educational programs of Kentucky Cooperative Extension serve all people regardless of economic or social status and will not discriminate on the basis of race, color, ethnic origin, national origin, creed, religion, political belief, sex, sexual orientation, gender identity, gender expression, pregnancy, marita status, genetic information, age, veteran status, physical or mental disability or reprisal or retallation for prior civil rights activity. Reasonable accommodation of disability may be available with prior notice. Program information may be available in languages other than English. University of Kentucky, Kentucky State University, U.S. Department of Agriculture, and Kentucky Counties, Cooperating.



Disabilities accommodated with prior notification.

Agriculture and Natural Resources Family and Consumer Sciences 4-H Youth Development Community and Economic Development



For more on national trends in older populations, see the Census Bureau brief "The Older Population: 2020" at: https://www.census.gov/library/publications/2023/decennial/c2020br-07.html

	_	
	<u>County</u>	<u>State</u>
Population Ages 65 and over	3,346	806,757
Percent of the Total Population that are Ages 65 and over	21.0%	17.8%
Population Ages 65 and over by Age Group		
Ages 65-69	1,051	267,508
Ages 70-74	889	216,819
Ages 75-79	697	154,493
Ages 80-84	430	92,064
Ages 85 and over	279	75,875
Distribution of Ages 65 and over by Sex		
Percent of Population Ages 65 and over		
Female	56.4%	55.0%
Male	43.6%	45.0%
Percent of Population Ages 85 and over		
Female	74.2%	64.1%
Male	25.8%	35.9%

These data are from the Census Bureau's 2023 Population Estimates.

Additional data are available at the Census Bureau's Population Estimates Program webpage at: <u>https://www.census.gov/programs-surveys/popest/data/tables.html</u>

Kentucky: By The Numbers is an Extension program in the Department of Community and Leadership Development at the University of Kentucky. For more information contact your local Cooperative Extension office or Dr. Julie N. Zimmerman, Professor of Rural Sociology, Department of Community and Leadership Development, 500 Garrigus Building, University of Kentucky, Lexington, KY 40546-0215. email: jzimm@uky.edu. The entire series is online at <a href="http://kybtn.ca.uky.edu">http://kybtn.ca.uky.edu</a>

#### Cooperative Extension Service

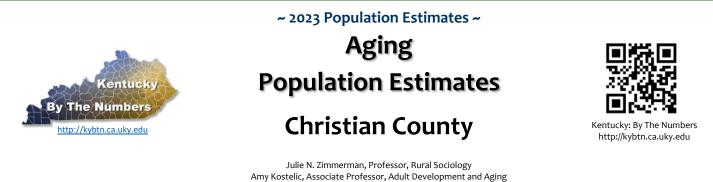
## MARTIN-GATTON COLLEGE OF AGRICULTURE, FOOD AND ENVIRONMENT

Educational programs of Kentucky Cooperative Extension serve all people regardless of economic or social status and will not discriminate on the basis of race, color, ethnic origin, national origin, creed, religion, political belief, sex, sexual orientation, gender identity, gender expression, pregnancy, marita status, genetic information, age, veteran status, physical or mental disability or reprisal or retaliation for prior civil rights activity. Reasonable accommodation of disability may be available with prior notice. Program information may be available in languages other than English. University of Kentucky, Kentucky State University, U.S. Department of Agriculture, and Kentucky Counties, Cooperating.



Disabilities accommodated with prior notification.

Agriculture and Natural Resources Family and Consumer Sciences 4-H Youth Development Community and Economic Development



The population ages 65 and over is growing. In Kentucky between 2010 and 2020, the number of people ages 65 and over increased from 578,227 to 767,159 persons moving from 13.3% to 17.0% of the state's population. In 2023, that number grew even more to 806,757 persons. While many factors contribute to this increase in the older population, demographically the aging of the baby boom generation is playing an important role as the first of that generation began turning 65 years old in 2011.

For more on national trends in older populations, see the Census Bureau brief "The Older Population: 2020" at: https://www.census.gov/library/publications/2023/decennial/c2020br-07.html

	<u>County</u>	<u>State</u>
Population Ages 65 and over	9,382	806,757
Percent of the Total Population that are Ages 65 and over	13.0%	17.8%
opulation Ages 65 and over by Age Group		
Ages 65-69	2,909	267,508
Ages 70-74	2,383	216,819
Ages 75-79	1,847	154,491
Ages 80-84	1,150	92,064
Ages 85 and over	1,093	75,875
Distribution of Ages 65 and over by Sex		
Percent of Population Ages 65 and over		

Female Male	56.7% 43.3%	55.0% 45.0%
Percent of Population Ages 85 and over		
Female	64.0%	64.1%
Male	36.0%	35.9%

These data are from the Census Bureau's 2023 Population Estimates.

Additional data are available at the Census Bureau's Population Estimates Program webpage at: https://www.census.gov/programs-surveys/popest/data/tables.html

Kentucky: By The Numbers is an Extension program in the Department of Community and Leadership Development at the University of Kentucky. For more information contact your local Cooperative Extension office or Dr. Julie N. Zimmerman, Professor of Rural Sociology, Department of Community and Leadership Development, 500 Garrigus Building, University of Kentucky, Lexington, KY 40546-0215. email: jzimm@uky.edu. The entire series is online at <a href="http://kybtn.ca.uky.edu">http://kybtn.ca.uky.edu</a>

#### Cooperative Extension Service

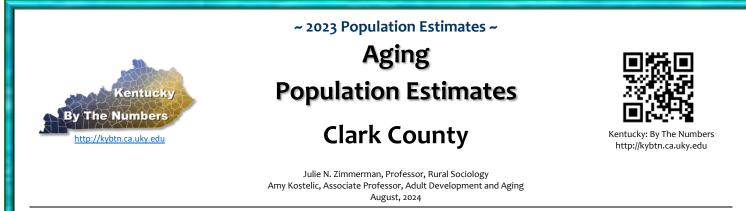
MARTIN-GATTON COLLEGE OF AGRICULTURE, FOOD AND ENVIRONMENT

Educational programs of Kentucky Cooperative Extension serve all people regardless of economic or social status and will not discriminate on the basis of race, color, ethnic origin, national origin, creed, religion, political belief, exe, sexual orientation, gender identity, gender expression, pregnancy, marita status, genetic information, age, veteran status, physical or mental disability or reprisal or retaliation for prior civil rights activity. Reasonable accommodation of disability may be available with prior notice. Program information may be available in languages other than English. University of Kentucky, Kentucky State University, U.S. Department of Agriculture, and Kentucky Counties, Cooperating.



Disabilities accommodated with prior notification.

Agriculture and Natural Resources Family and Consumer Sciences 4-H Youth Development Community and Economic Development



For more on national trends in older populations, see the Census Bureau brief "The Older Population: 2020" at: https://www.census.gov/library/publications/2023/decennial/c2020br-07.html

The Kentucky: By the Numbers Data Series provides access to resources and county data to support local decision ma	aking. The entire series is available at <u>htt</u>	p://kybtn.ca.uky.edu
	<u>County</u>	<u>State</u>
Population Ages 65 and over	7,036	806,757
Percent of the Total Population that are Ages 65 and over	18.9%	17.8%
Population Ages 65 and over by Age Group		
Ages 65-69	2,163	267,508
Ages 70-74	1,900	216,819
Ages 75-79	1,460	154,491
Ages 80-84	822	92,064
Ages 85 and over	691	75,875
Distribution of Ages 65 and over by Sex		
Percent of Population Ages 65 and over		
Female	55.0%	55.0%
Male	45.0%	45.0%
Percent of Population Ages 85 and over		
Female	63.5%	64.1%
Male	36.5%	35.9%

These data are from the Census Bureau's 2023 Population Estimates.

Additional data are available at the Census Bureau's Population Estimates Program webpage at: <u>https://www.census.gov/programs-surveys/popest/data/tables.html</u>

Kentucky: By The Numbers is an Extension program in the Department of Community and Leadership Development at the University of Kentucky. For more information contact your local Cooperative Extension office or Dr. Julie N. Zimmerman, Professor of Rural Sociology, Department of Community and Leadership Development, 500 Garrigus Building, University of Kentucky, Lexington, KY 40546-0215. email: jzimm@uky.edu. The entire series is online at <a href="http://kybtn.ca.uky.edu">http://kybtn.ca.uky.edu</a>

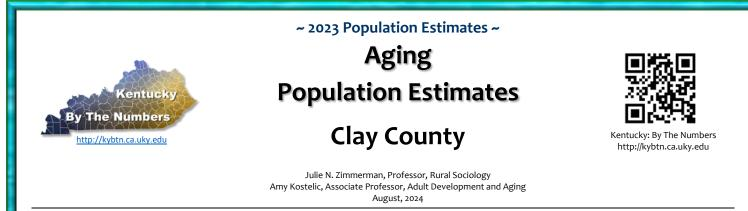
#### Cooperative Extension Service

## MARTIN-GATTON COLLEGE OF AGRICULTURE, FOOD AND ENVIRONMENT

Educational programs of Kentucky Cooperative Extension serve all people regardless of economic or social status and will not discriminate on the basis of race, color, ethnic origin, national origin, creed, religion, political belief, sex, sexual orientation, gender identity, gender expression, pregnancy, marita status, genetic information, age, veteran status, physical or mental disability or reprisal or retaliation for prior civil rights activity. Reasonable accommodation of disability may be available with prior notice. Program information may be available in languages other than English. University of Kentucky, Kentucky State University, U.S. Department of Agriculture, and Kentucky Counties, Cooperating.



Agriculture and Natural Resources Family and Consumer Sciences 4-H Youth Development Community and Economic Development



For more on national trends in older populations, see the Census Bureau brief "The Older Population: 2020" at: https://www.census.gov/library/publications/2023/decennial/c2020br-07.html

king.  The entire series is available at <u>http</u>	<u>p://kybtn.ca.uky.edu</u> .
<u>County</u>	<u>State</u>
3,227	806,757
16.4%	17.8%
1,127	267,508
899	216,819
583	154,491
356	92,064
262	75,875
54.6%	55.0%
45.4%	45.0%
55.3%	64.1%
44.7%	35.9%
	County   3,227   16.4%   1,127   899   583   356   262   54.6%   45.4%   55.3%

These data are from the Census Bureau's 2023 Population Estimates.

Additional data are available at the Census Bureau's Population Estimates Program webpage at: <u>https://www.census.gov/programs-surveys/popest/data/tables.html</u>

Kentucky: By The Numbers is an Extension program in the Department of Community and Leadership Development at the University of Kentucky. For more information contact your local Cooperative Extension office or Dr. Julie N. Zimmerman, Professor of Rural Sociology, Department of Community and Leadership Development, 500 Garrigus Building, University of Kentucky, Lexington, KY 40546-0215. email: jzimm@uky.edu. The entire series is online at <a href="http://kybtn.ca.uky.edu">http://kybtn.ca.uky.edu</a>

#### Cooperative Extension Service

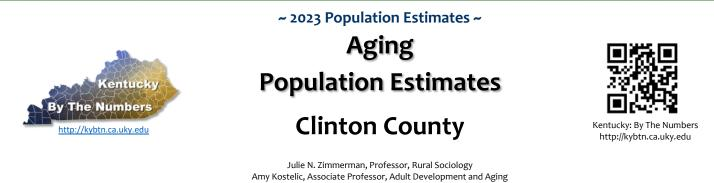
## MARTIN-GATTON COLLEGE OF AGRICULTURE, FOOD AND ENVIRONMENT

Educational programs of Kentucky Cooperative Extension serve all people regardless of economic or social status and will not discriminate on the basis of race, color, ethnic origin, national origin, creed, religion, political belief, sex, sexual orientation, gender identity, gender expression, pregnancy, marita status, genetic information, age, veteran status, physical or mental disability or reprisal or retaliation for prior civil rights activity. Reasonable accommodation of disability may be available with prior notice. Program information may be available in languages other than English. University of Kentucky, Kentucky State University, U.S. Department of Agriculture, and Kentucky Counties, Cooperating.



Disabilities accommodated with prior notification

Agriculture and Natural Resources Family and Consumer Sciences 4-H Youth Development Community and Economic Development



The population ages 65 and over is growing. In Kentucky between 2010 and 2020, the number of people ages 65 and over increased from 578,227 to 767,159 persons moving from 13.3% to 17.0% of the state's population. In 2023, that number grew even more to 806,757 persons. While many factors contribute to this increase in the older population, demographically the aging of the baby boom generation is playing an important role as the first of that generation began turning 65 years old in 2011.

For more on national trends in older populations, see the Census Bureau brief "The Older Population: 2020" at: https://www.census.gov/library/publications/2023/decennial/c2020br-07.html

	<u>County</u>	<u>State</u>
Population Ages 65 and over	1,926	806,757
Percent of the Total Population that are Ages 65 and over	21.1%	17.8%
Population Ages 65 and over by Age Group		
Ages 65-69	622	267,508
Ages 70-74	504	216,819
Ages 75-79	396	154,491
Ages 80-84	227	92,064
Ages 85 and over	177	75,875
Distribution of Ages 65 and over by Sex		
ercent of Population Ages 65 and over		
Female	52.4%	55.0%
Male	47.6%	45.0%
ercent of Population Ages 85 and over		
Female	64.4%	64.1%
Male	35.6%	35.9%

These data are from the Census Bureau's 2023 Population Estimates.

Additional data are available at the Census Bureau's Population Estimates Program webpage at: https://www.census.gov/programs-surveys/popest/data/tables.html

Kentucky: By The Numbers is an Extension program in the Department of Community and Leadership Development at the University of Kentucky. For more information contact your local Cooperative Extension office or Dr. Julie N. Zimmerman, Professor of Rural Sociology, Department of Community and Leadership Development, 500 Garrigus Building, University of Kentucky, Lexington, KY 40546-0215. email: jzimm@uky.edu. The entire series is online at http://kybtn.ca.uky.edu

## Cooperative **Extension Service**

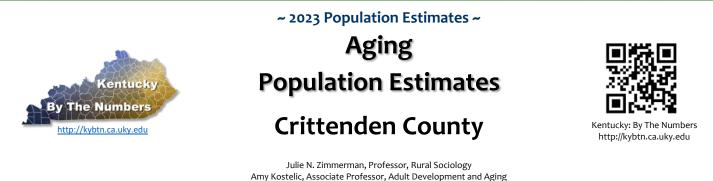
MARTIN-GATTON COLLEGE OF AGRICULTURE, FOOD AND ENVIRONMENT

Educational programs of Kentucky Cooperative Extension serve all people regardless of economic or social status and will not discriminate on the basis of race, color, ethnic origin, national origin, creed, religion, political belief, sex, sexual orientation, gender identity, gender expression, pregnancy, marita status, genetic information, age, veteran status, physical or mental disability or reprisal or retaliation for prior civil rights activity. Reasonable accommodation of disability may be available with prior notice. Program information may be available in languages other than English. University of Kentucky, Kentucky State University, U.S. Department of Agriculture, and Kentucky Counties, Cooperating Lexington, KY 40506



Disabilitie commodated ith prior notification

Agriculture and Natural Resources Family and Consumer Sciences 4-H Youth Development mmunity and Economic Development



The population ages 65 and over is growing. In Kentucky between 2010 and 2020, the number of people ages 65 and over increased from 578,227 to 767,159 persons moving from 13.3% to 17.0% of the state's population. In 2023, that number grew even more to 806,757 persons. While many factors contribute to this increase in the older population, demographically the aging of the baby boom generation is playing an important role as the first of that generation began turning 65 years old in 2011.

For more on national trends in older populations, see the Census Bureau brief "The Older Population: 2020" at: https://www.census.gov/library/publications/2023/decennial/c2020br-07.html

The Kentucky: By the Numbers Data Series provides access to resources and county data to support local decision making. The entire series is available at http://kybtn.ca.uky.edu.

	<u>County</u>	<u>State</u>
Population Ages 65 and over	1,969	806,757
Percent of the Total Population that are Ages 65 and over	21.9%	17.8%
Population Ages 65 and over by Age Group		
Ages 65-69	606	267,508
Ages 70-74	519	216,819
Ages 75-79	374	154,491
Ages 80-84	278	92,064
Ages 85 and over	192	75,875
Distribution of Ages 65 and over by Sex		
Percent of Population Ages 65 and over		
Female	51.2%	55.0%
Male	48.8%	45.0%
Percent of Population Ages 85 and over		
Female	58.3%	64.1%
Male	41.7%	35.9%

These data are from the Census Bureau's 2023 Population Estimates.

Additional data are available at the Census Bureau's Population Estimates Program webpage at: https://www.census.gov/programs-surveys/popest/data/tables.html

Kentucky: By The Numbers is an Extension program in the Department of Community and Leadership Development at the University of Kentucky. For more information contact your local Cooperative Extension office or Dr. Julie N. Zimmerman, Professor of Rural Sociology, Department of Community and Leadership Development, 500 Garrigus Building, University of Kentucky, Lexington, KY 40546-0215. email: jzimm@uky.edu. The entire series is online at <a href="http://kybtn.ca.uky.edu">http://kybtn.ca.uky.edu</a>

## Cooperative Extension Service

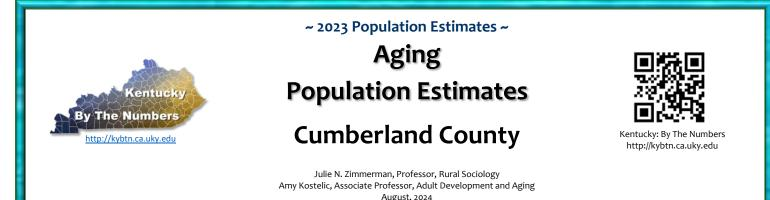
MARTIN-GATTON COLLEGE OF AGRICULTURE, FOOD AND ENVIRONMENT

Educational programs of Kentucky Cooperative Extension serve all people regardless of economic or social status and will not discriminate on the basis of race, color, ethnic origin, national origin, creed, religion, political belief, sex, sexual orientation, gender identity, gender expression, pregnancy, marita status, genetic information, age, veteran status, physical or mental disability or reprisal or retallation for prior civil rights activity. Reasonable accommodation of disability may be available with prior notice. Program information may be available in languages other than English. University of Kentucky, Kentucky State University, U.S. Department of Agriculture, and Kentucky Counties, Cooperating.



Disabilities accommodated with prior notification

Agriculture and Natural Resources Family and Consumer Sciences 4-H Youth Development Community and Economic Development



For more on national trends in older populations, see the Census Bureau brief "The Older Population: 2020" at: https://www.census.gov/library/publications/2023/decennial/c2020br-07.html

https://www.census.gov/library/publications/2023/decei	nnial/c2020br-07.html	
The Kentucky: By the Numbers Data Series provides access to resources and county data to support local decision n	naking. The entire series is available at <u>htt</u>	<u>p://kybtn.ca.uky.edu</u> .
	<u>County</u>	<u>State</u>
Population Ages 65 and over	1,387	806,757
Percent of the Total Population that are Ages 65 and over	23.1%	17.8%
Population Ages 65 and over by Age Group		
Ages 65-69	464	267,508
Ages 70-74	348	216,819
Ages 75-79	275	154,491
Ages 80-84	172	92,064
Ages 85 and over	128	75,875
Distribution of Ages 65 and over by Sex		
Percent of Population Ages 65 and over		
Female	52.3%	55.0%
Male	47.7%	45.0%

Percent of Population Ages 85 and over...

69.5%	6
30.5%	3

These data are from the Census Bureau's 2023 Population Estimates.

Additional data are available at the Census Bureau's Population Estimates Program webpage at: https://www.census.gov/programs-surveys/popest/data/tables.html

Kentucky: By The Numbers is an Extension program in the Department of Community and Leadership Development at the University of Kentucky. For more information contact your local Cooperative Extension office or Dr. Julie N. Zimmerman, Professor of Rural Sociology, Department of Community and Leadership Development, 500 Garrigus Building, University of Kentucky, Lexington, KY 40546-0215. email: jzimm@uky.edu. The entire series is online at http://kybtn.ca.uky.edu

#### Cooperative **Extension Service**

MARTIN-GATTON COLLEGE OF AGRICULTURE, FOOD AND ENVIRONMENT

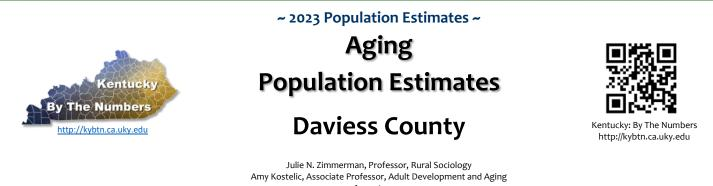
Educational programs of Kentucky Cooperative Extension serve all people regardless of economic or social status and will not discriminate on the basis of race, color, ethnic origin, national origin, creed, religion, political belief, sex, sexual orientation, gender identity, gender expression, pregnancy, marita status, genetic information, age, veteran status, physical or mental disability or reprisal or retaliation for prior civil rights activity. Reasonable accommodation of disability may be available with prior notice. Program information may be available in languages other than English. University of Kentucky, Kentucky State University, U.S. Department of Agriculture, and Kentucky Counties, Cooperating Lexington, KY 40506



Disabilitie commodated ith prior notification.

64.1% 35.9%

Agriculture and Natural Resources Family and Consumer Sciences 4-H Youth Development mmunity and Economic Development



The population ages 65 and over is growing. In Kentucky between 2010 and 2020, the number of people ages 65 and over increased from 578,227 to 767,159 persons moving from 13.3% to 17.0% of the state's population. In 2023, that number grew even more to 806,757 persons. While many factors contribute to this increase in the older population, demographically the aging of the baby boom generation is playing an important role as the first of that generation began turning 65 years old in 2011.

For more on national trends in older populations, see the Census Bureau brief "The Older Population: 2020" at: https://www.census.gov/library/publications/2023/decennial/c2020br-07.html

The Kentucky: By the Numbers Data Series provides access to resources and county data to support local decision ma	king. The entire series is available at <u>htt</u>	<u>p://kybtn.ca.uky.edu</u> .
	<u>County</u>	<u>State</u>
Population Ages 65 and over	18,874	806,757
Percent of the Total Population that are Ages 65 and over	18.2%	17.8%
Population Ages 65 and over by Age Group		
Ages 65-69	6,206	267,508
Ages 70-74	4,829	216,819
Ages 75-79	3,752	154,493
Ages 80-84	2,107	92,064
Ages 85 and over	1,980	75,875
Distribution of Ages 65 and over by Sex		
Percent of Population Ages 65 and over		
Female	55.7%	55.0%
Male	44.3%	45.0%
Percent of Population Ages 85 and over		
Female	67.0%	64.1%
Male	33.0%	35.9%

These data are from the Census Bureau's 2023 Population Estimates.

Additional data are available at the Census Bureau's Population Estimates Program webpage at: https://www.census.gov/programs-surveys/popest/data/tables.html

Kentucky: By The Numbers is an Extension program in the Department of Community and Leadership Development at the University of Kentucky. For more information contact your local Cooperative Extension office or Dr. Julie N. Zimmerman, Professor of Rural Sociology, Department of Community and Leadership Development, 500 Garrigus Building, University of Kentucky, Lexington, KY 40546-0215. email: jzimm@uky.edu. The entire series is online at http://kybtn.ca.uky.edu

#### Cooperative **Extension Service**

## MARTIN-GATTON COLLEGE OF AGRICULTURE, FOOD AND ENVIRONMENT

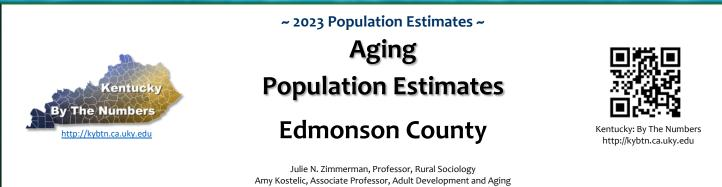
Educational programs of Kentucky Cooperative Extension serve all people regardless of economic or social status and will not discriminate on the basis of race, color, ethnic origin, national origin, creed, religion, political belief, sex, sexual orientation, gender identity, gender expression, pregnancy, marita status, genetic information, age, veteran status, physical or mental disability or reprisal or retaliation for prior civil rights activity. Reasonable accommodation of disability may be available with prior notice. Program information may be available in languages other than English. University of Kentucky, Kentucky State University, U.S. Department of Agriculture, and Kentucky Counties, Cooperating



Disabilitie commodated ith prior notification

Agriculture and Natural Resources Family and Consumer Sciences 4-H Youth Development mmunity and Economic Development

Lexington, KY 40506



The population ages 65 and over is growing. In Kentucky between 2010 and 2020, the number of people ages 65 and over increased from 578,227 to 767,159 persons moving from 13.3% to 17.0% of the state's population. In 2023, that number grew even more to 806,757 persons. While many factors contribute to this increase in the older population, demographically the aging of the baby boom generation is playing an important role as the first of that generation began turning 65 years old in 2011.

For more on national trends in older populations, see the Census Bureau brief "The Older Population: 2020" at: https://www.census.gov/library/publications/2023/decennial/c2020br-07.html

	County	tate
Kentucky: By the Numbers Data Series provides access to resources and county data to support local decision making	. The entire series is available at <u>http://kybtn.ca.u</u>	<u>ıky.edu</u> .

	County	<u>State</u>
Population Ages 65 and over	2,689	806,757
Percent of the Total Population that are Ages 65 and over	21.6%	17.8%
Population Ages 65 and over by Age Group		
Ages 65-69	887	267,508
Ages 70-74	732	216,819
Ages 75-79	529	154,491
Ages 80-84	330	92,064
Ages 85 and over	211	75,875
Distribution of Ages 65 and over by Sex		
Percent of Population Ages 65 and over		
Female	52.3%	55.0%
Male	47.7%	45.0%
Percent of Population Ages 85 and over		
Female	59.2%	64.1%
Male	40.8%	35.9%

These data are from the Census Bureau's 2023 Population Estimates.

Additional data are available at the Census Bureau's Population Estimates Program webpage at: <u>https://www.census.gov/programs-surveys/popest/data/tables.html</u>

Kentucky: By The Numbers is an Extension program in the Department of Community and Leadership Development at the University of Kentucky. For more information contact your local Cooperative Extension office or Dr. Julie N. Zimmerman, Professor of Rural Sociology, Department of Community and Leadership Development, 500 Garrigus Building, University of Kentucky, Lexington, KY 40546-0215. email: jzimm@uky.edu. The entire series is online at <a href="http://kybtn.ca.uky.edu">http://kybtn.ca.uky.edu</a>

## Cooperative Extension Service

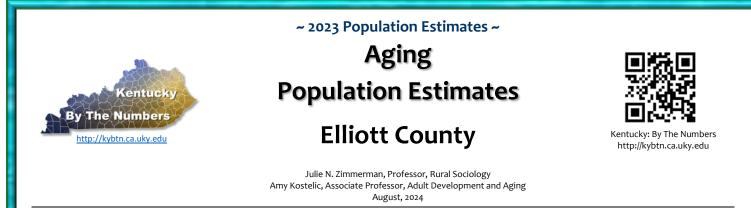
## MARTIN-GATTON COLLEGE OF AGRICULTURE, FOOD AND ENVIRONMENT

Educational programs of Kentucky Cooperative Extension serve all people regardless of economic or social status and will not discriminate on the basis of race, color, ethnic origin, national origin, creed, religion, political belief, sex, sexual orientation, gender identity, gender expression, pregnancy, marita status, genetic information, age, veteran status, physical or mental disability or reprisal or retaliation for prior civil rights activity. Reasonable accommodation of disability may be available with prior notice. Program information may be available in languages other than English. University of Kentucky, Kentucky State University, U.S. Department of Agriculture, and Kentucky Counties, Cooperating.



Disabilities accommodated with prior notification

Agriculture and Natural Resources Family and Consumer Sciences 4-H Youth Development Community and Economic Development



For more on national trends in older populations, see the Census Bureau brief "The Older Population: 2020" at: https://www.census.gov/library/publications/2023/decennial/c2020br-07.html

	<u>County</u>	<u>State</u>
opulation Ages 65 and over	1,582	806,757
Percent of the Total Population that are Ages 65 and over	21.8%	17.8%
Population Ages 65 and over by Age Group		
Ages 65-69	478	267,508
Ages 70-74	408	216,819
Ages 75-79	318	154,49
Ages 80-84	198	92,064
Ages 85 and over	180	75,875
Distribution of Ages 65 and over by Sex		
ercent of Population Ages 65 and over		
Female	51.7%	55.0%
Male	48.3%	45.0%
ercent of Population Ages 85 and over		
Female	58.9%	64.1%
Male	41.1%	35.9%

These data are from the Census Bureau's 2023 Population Estimates.

Additional data are available at the Census Bureau's Population Estimates Program webpage at: <u>https://www.census.gov/programs-surveys/popest/data/tables.html</u>

Kentucky: By The Numbers is an Extension program in the Department of Community and Leadership Development at the University of Kentucky. For more information contact your local Cooperative Extension office or Dr. Julie N. Zimmerman, Professor of Rural Sociology, Department of Community and Leadership Development, 500 Garrigus Building, University of Kentucky, Lexington, KY 40546-0215. email: jzimm@uky.edu. The entire series is online at <a href="http://kybtn.ca.uky.edu">http://kybtn.ca.uky.edu</a>

#### Cooperative Extension Service

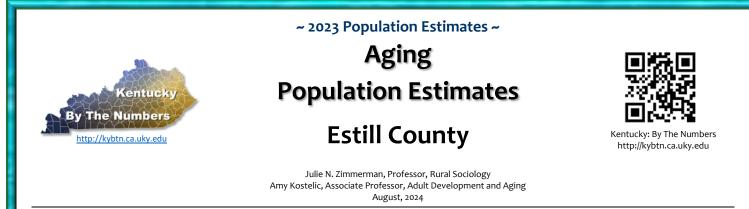
## MARTIN-GATTON COLLEGE OF AGRICULTURE, FOOD AND ENVIRONMENT

Educational programs of Kentucky Cooperative Extension serve all people regardless of economic or social status and will not discriminate on the basis of race, color, ethnic origin, national origin, creed, religion, political belief, sex, sexual orientation, gender identity, gender expression, pregnancy, marita status, genetic information, age, veteran status, physical or mental disability or reprisal or retallation for prior civil rights activity. Reasonable accommodation of disability may be available with prior notice. Program information may be available in languages other than English. University of Kentucky, Kentucky State University, U.S. Department of Agriculture, and Kentucky Counties, Cooperating.



Disabilities accommodated with prior notification.

Agriculture and Natural Resources Family and Consumer Sciences 4-H Youth Development Community and Economic Development



For more on national trends in older populations, see the Census Bureau brief "The Older Population: 2020" at: https://www.census.gov/library/publications/2023/decennial/c2020br-07.html

The <b>kentucky: By the Numbers Data Series</b> provides access to resources and county data to support local decision making.	The entire series is available at <u>http://kybth.ca.uky.edu</u> .

	<u>County</u>	<u>State</u>
Population Ages 65 and over	2,730	806,757
Percent of the Total Population that are Ages 65 and over	19.6%	17.8%
Population Ages 65 and over by Age Group		
Ages 65-69	809	267,508
Ages 70-74	776	216,819
Ages 75-79	579	154,491
Ages 80-84	360	92,064
Ages 85 and over	206	75,875
Distribution of Ages 65 and over by Sex		
Percent of Population Ages 65 and over		
Female	55.5%	55.0%
Male	44.5%	45.0%
Percent of Population Ages 85 and over		
Female	55.3%	64.1%
Male	44.7%	35.9%

These data are from the Census Bureau's 2023 Population Estimates.

Additional data are available at the Census Bureau's Population Estimates Program webpage at: https://www.census.gov/programs-surveys/popest/data/tables.html

Kentucky: By The Numbers is an Extension program in the Department of Community and Leadership Development at the University of Kentucky. For more information contact your local Cooperative Extension office or Dr. Julie N. Zimmerman, Professor of Rural Sociology, Department of Community and Leadership Development, 500 Garrigus Building, University of Kentucky, Lexington, KY 40546-0215. email: jzimm@uky.edu. The entire series is online at <a href="http://kybtn.ca.uky.edu">http://kybtn.ca.uky.edu</a>

#### Cooperative Extension Service

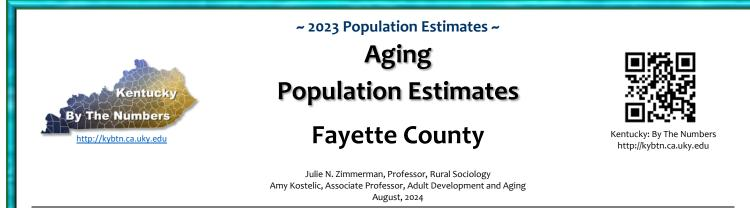
MARTIN-GATTON COLLEGE OF AGRICULTURE, FOOD AND ENVIRONMENT

Educational programs of Kentucky Cooperative Extension serve all people regardless of economic or social status and will not discriminate on the basis of race, color, ethnic origin, national origin, creed, religion, political belief, sex, sexual orientation, gender identity, gender expression, pregnancy, marita status, genetic information, age, veteran status, physical or mental disability or reprisal or relialization for prior civil rights activity. Reasonable accommodation of disability may be available with prior notice. Program information may be available in languages other than English. University of Kentucky, Kentucky State University, U.S. Department of Agriculture, and Kentucky Counties, Cooperating. Lexington, KY 40506



Disabilities accommodated with prior notification

Agriculture and Natural Resources Family and Consumer Sciences 4-H Youth Development Community and Economic Development



For more on national trends in older populations, see the Census Bureau brief "The Older Population: 2020" at: https://www.census.gov/library/publications/2023/decennial/c2020br-07.html

The Kentucky: By the Numbers Data Series provides access to resources and county data to support local decision n	naking. The entire series is available at <u>htt</u>	<u>p://kybtn.ca.uky.edu</u> .
	<u>County</u>	<u>State</u>
Population Ages 65 and over	49,329	806,757
Percent of the Total Population that are Ages 65 and over	15.4%	17.8%
Population Ages 65 and over by Age Group		
Ages 65-69	16,306	267,508
Ages 70-74	13,309	216,819
Ages 75-79	9,267	154,491
Ages 80-84	5,647	92,064
Ages 85 and over	4,800	75,875
Distribution of Ages 65 and over by Sex		
Percent of Population Ages 65 and over		
Female	56.6%	55.0%
Male	43.4%	45.0%
Percent of Population Ages 85 and over		
Female	65.6%	64.1%
Male	34.4%	35.9%

These data are from the Census Bureau's 2023 Population Estimates.

Additional data are available at the Census Bureau's Population Estimates Program webpage at: <u>https://www.census.gov/programs-surveys/popest/data/tables.html</u>

Kentucky: By The Numbers is an Extension program in the Department of Community and Leadership Development at the University of Kentucky. For more information contact your local Cooperative Extension office or Dr. Julie N. Zimmerman, Professor of Rural Sociology, Department of Community and Leadership Development, 500 Garrigus Building, University of Kentucky, Lexington, KY 40546-0215. email: jzimm@uky.edu. The entire series is online at <a href="http://kybtn.ca.uky.edu">http://kybtn.ca.uky.edu</a>

#### Cooperative Extension Service

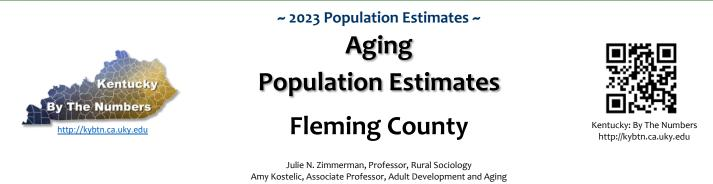
## MARTIN-GATTON COLLEGE OF AGRICULTURE, FOOD AND ENVIRONMENT

Educational programs of Kentucky Cooperative Extension serve all people regardless of economic or social status and will not discriminate on the basis of race, color, ethnic origin, national origin, creed, religion, political belief, sex, sexual orientation, gender identity, gender expression, pregnancy, marita status, genetic information, age, veteran status, physical or mental disability or reprisal or retaliation for prior civil rights activity. Reasonable accommodation of disability may be available with prior notice. Program information may be available in languages other than English. University of Kentucky, Kentucky State University, U.S. Department of Agriculture, and Kentucky Counties, Cooperating.



Disabilities accommodated with prior notification

Agriculture and Natural Resources Family and Consumer Sciences 4-H Youth Development Community and Economic Development



The population ages 65 and over is growing. In Kentucky between 2010 and 2020, the number of people ages 65 and over increased from 578,227 to 767,159 persons moving from 13.3% to 17.0% of the state's population. In 2023, that number grew even more to 806,757 persons. While many factors contribute to this increase in the older population, demographically the aging of the baby boom generation is playing an important role as the first of that generation began turning 65 years old in 2011.

For more on national trends in older populations, see the Census Bureau brief "The Older Population: 2020" at: https://www.census.gov/library/publications/2023/decennial/c2020hr-07.html

https://www.census.gov/ilbrary/publications/2023/decennial/c2020br-07.html		
The Kentucky: By the Numbers Data Series provides access to resources and county data to support local decision n	naking. The entire series is available at <u>htt</u>	<u>p://kybtn.ca.uky.edu</u> .
	<u>County</u>	<u>State</u>
Population Ages 65 and over	2,936	806,757
Percent of the Total Population that are Ages 65 and over	19.0%	17.8%
Population Ages 65 and over by Age Group		
Ages 65-69	951	267,508
Ages 70-74	762	216,819
Ages 75-79	635	154,491
Ages 80-84	335	92,064
Ages 85 and over	253	75,875
Distribution of Ages 65 and over by Sex		
Percent of Population Ages 65 and over		
Female	54.6%	55.0%
Male	45.4%	45.0%

Percent of Population Ages 85 and over...

it of ropulation riges of and over	
Female	63.2%
Male	36.8%
Male	36.8%

These data are from the Census Bureau's 2023 Population Estimates.

Additional data are available at the Census Bureau's Population Estimates Program webpage at: https://www.census.gov/programs-surveys/popest/data/tables.html

Kentucky: By The Numbers is an Extension program in the Department of Community and Leadership Development at the University of Kentucky. For more information contact your local Cooperative Extension office or Dr. Julie N. Zimmerman, Professor of Rural Sociology, Department of Community and Leadership Development, 500 Garrigus Building, University of Kentucky, Lexington, KY 40546-0215. email: jzimm@uky.edu. The entire series is online at http://kybtn.ca.uky.edu

#### Cooperative **Extension Service**

## MARTIN-GATTON COLLEGE OF AGRICULTURE, FOOD AND ENVIRONMENT

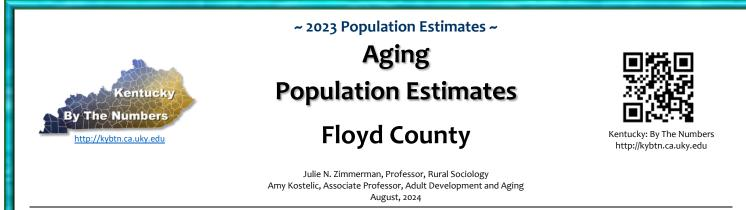
Educational programs of Kentucky Cooperative Extension serve all people regardless of economic or social status and will not discriminate on the basis of race, color, ethnic origin, national origin, creed, religion, political belief, sex, sexual orientation, gender identity, gender expression, pregnancy, marita status, genetic information, age, veteran status, physical or mental disability or reprisal or retaliation for prior civil rights activity. Reasonable accommodation of disability may be available with prior notice. Program information may be available in languages other than English. University of Kentucky, Kentucky State University, U.S. Department of Agriculture, and Kentucky Counties, Cooperating Lexington, KY 40506



Disabilitie commodated ith prior notification

64.1% 35.9%

Agriculture and Natural Resources Family and Consumer Sciences 4-H Youth Development mmunity and Economic Development



For more on national trends in older populations, see the Census Bureau brief "The Older Population: 2020" at: https://www.census.gov/library/publications/2023/decennial/c2020br-07.html

The Kentucky: By the Numbers Data Series provides access to resources and county data to support local decision m	naking. The entire series is available at <u>http</u>	://kybtn.ca.uky.edu.
	<u>County</u>	<u>State</u>
Population Ages 65 and over	6,971	806,757
Percent of the Total Population that are Ages 65 and over	20.3%	17.8%
Population Ages 65 and over by Age Group		
Ages 65-69	2,364	267,508
Ages 70-74	2,035	216,819
Ages 75-79	1,316	154,491
Ages 80-84	727	92,064
Ages 85 and over	529	75,875
Distribution of Ages 65 and over by Sex		
Percent of Population Ages 65 and over		
Female	54.4%	55.0%
Male	45.6%	45.0%
Percent of Population Ages 85 and over		
Female	60.7%	64.1%
Male	39.3%	35.9%

These data are from the Census Bureau's 2023 Population Estimates.

Additional data are available at the Census Bureau's Population Estimates Program webpage at: <u>https://www.census.gov/programs-surveys/popest/data/tables.html</u>

Kentucky: By The Numbers is an Extension program in the Department of Community and Leadership Development at the University of Kentucky. For more information contact your local Cooperative Extension office or Dr. Julie N. Zimmerman, Professor of Rural Sociology, Department of Community and Leadership Development, 500 Garrigus Building, University of Kentucky, Lexington, KY 40546-0215. email: jzimm@uky.edu. The entire series is online at <a href="http://kybtn.ca.uky.edu">http://kybtn.ca.uky.edu</a>

#### Cooperative Extension Service

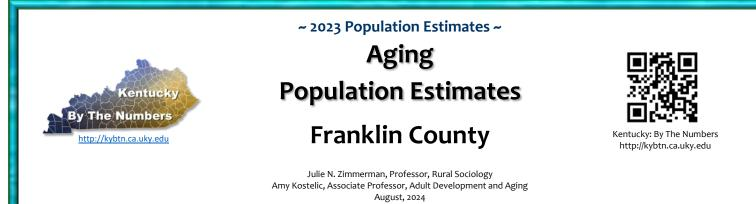
## MARTIN-GATTON COLLEGE OF AGRICULTURE, FOOD AND ENVIRONMENT

Educational programs of Kentucky Cooperative Extension serve all people regardless of economic or social status and will not discriminate on the basis of race, color, ethnic origin, national origin, creed, religion, political belief, sex, sexual orientation, gender identity, gender expression, pregnancy, marita status, genetic information, age, veteran status, physical or mental disability or reprisal or retallation for prior civil rights activity. Reasonable accommodation of disability may be available with prior notice. Program information may be available in languages other than English. University of Kentucky, Kentucky State University, U.S. Department of Agriculture, and Kentucky Counties, Cooperating.



Disabilities accommodated with prior notification

Agriculture and Natural Resources Family and Consumer Sciences 4-H Youth Development Community and Economic Development



For more on national trends in older populations, see the Census Bureau brief "The Older Population: 2020" at: https://www.census.gov/library/publications/2023/decennial/c2020br-07.html

The Kentucky: By the Numbers Data Series provides access to resources and county data to support local decision making	g. The entire series is available at <u>http</u>	<u>p://kybtn.ca.uky.edu</u> .
	<u>County</u>	<u>State</u>
Population Ages 65 and over	9,845	806,757
Percent of the Total Population that are Ages 65 and over	19.1%	17.8%
Population Ages 65 and over by Age Group		
Ages 65-69	3,183	267,508
Ages 70-74	2,814	216,819
Ages 75-79	1,868	154,491
Ages 80-84	1,136	92,064
Ages 85 and over	844	75,875
Distribution of Ages 65 and over by Sex		
Percent of Population Ages 65 and over		
Female	55.3%	55.0%
Male	44.7%	45.0%
Percent of Population Ages 85 and over		
Female	62.7%	64.1%
Male	37.3%	35.9%

These data are from the Census Bureau's 2023 Population Estimates.

Additional data are available at the Census Bureau's Population Estimates Program webpage at: <u>https://www.census.gov/programs-surveys/popest/data/tables.html</u>

Kentucky: By The Numbers is an Extension program in the Department of Community and Leadership Development at the University of Kentucky. For more information contact your local Cooperative Extension office or Dr. Julie N. Zimmerman, Professor of Rural Sociology, Department of Community and Leadership Development, 500 Garrigus Building, University of Kentucky, Lexington, KY 40546-0215. email: jzimm@uky.edu. The entire series is online at <a href="http://kybtn.ca.uky.edu">http://kybtn.ca.uky.edu</a>

#### Cooperative Extension Service

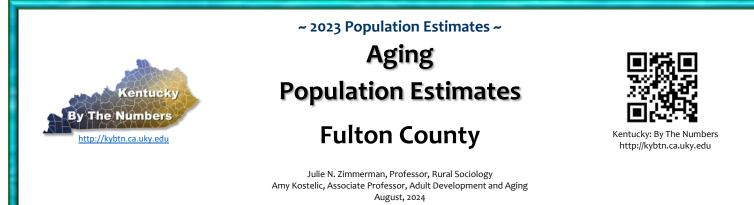
## MARTIN-GATTON COLLEGE OF AGRICULTURE, FOOD AND ENVIRONMENT

Educational programs of Kentucky Cooperative Extension serve all people regardless of economic or social status and will not discriminate on the basis of race, color, ethnic origin, national origin, creed, religion, political belief, sex, sexual orientation, gender identity, gender expression, pregnancy, marita status, genetic information, age, veteran status, physical or mental disability or reprisal or retallation for prior civil rights activity. Reasonable accommodation of disability may be available with prior notice. Program information may be available in languages other than English. University of Kentucky, Kentucky State University, U.S. Department of Agriculture, and Kentucky Counties, Cooperating.



Disabilities accommodated with prior notification

Agriculture and Natural Resources Family and Consumer Sciences 4-H Youth Development Community and Economic Development



For more on national trends in older populations, see the Census Bureau brief "The Older Population: 2020" at: https://www.census.gov/library/publications/2023/decennial/c2020br-07.html

The Kentucky: By the Numbers Data Series provides access to resources and county data to support local decision n	naking. The entire series is available at <u>htt</u>	<u>p://kybtn.ca.uky.edu</u> .
	<u>County</u>	<u>State</u>
Population Ages 65 and over	1,364	806,757
Percent of the Total Population that are Ages 65 and over	21.5%	17.8%
Population Ages 65 and over by Age Group		
Ages 65-69	455	267,508
Ages 70-74	363	216,819
Ages 75-79	258	154,491
Ages 80-84	159	92,064
Ages 85 and over	129	75,875
Distribution of Ages 65 and over by Sex		
Percent of Population Ages 65 and over		
Female	55.6%	55.0%
Male	44.4%	45.0%
Percent of Population Ages 85 and over		
Female	65.1%	64.1%
Male	34.9%	35.9%

These data are from the Census Bureau's 2023 Population Estimates.

Additional data are available at the Census Bureau's Population Estimates Program webpage at: <u>https://www.census.gov/programs-surveys/popest/data/tables.html</u>

Kentucky: By The Numbers is an Extension program in the Department of Community and Leadership Development at the University of Kentucky. For more information contact your local Cooperative Extension office or Dr. Julie N. Zimmerman, Professor of Rural Sociology, Department of Community and Leadership Development, 500 Garrigus Building, University of Kentucky, Lexington, KY 40546-0215. email: jzimm@uky.edu. The entire series is online at http://kybtn.ca.uky.edu

#### Cooperative Extension Service

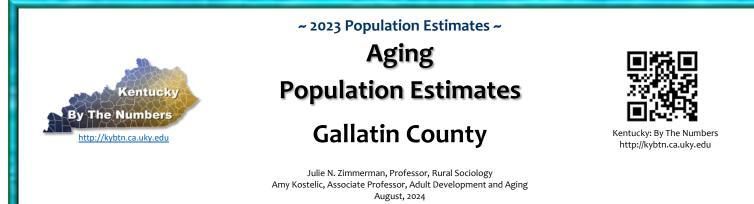
## MARTIN-GATTON COLLEGE OF AGRICULTURE, FOOD AND ENVIRONMENT

Educational programs of Kentucky Cooperative Extension serve all people regardless of economic or social status and will not discriminate on the basis of race, color, ethnic origin, national origin, creed, religion, political belief, sex, sexual orientation, gender identity, gender expression, prognancy, marital status, genetic information, age, veteran status, physical or mental disability or reprisal or retailation for prior evil rights activity. Reasonable accommodation of disability may be available with prior notice. Program information may be available this function of disability and be available with prior notice. Program information may be available the English. University of Kentucky, Kentucky State University, U.S. Department of Agriculture, and Kentucky Counties, Cooperating.



Disabilities accommodated with prior notification.

Agriculture and Natural Resources Family and Consumer Sciences 4-H Youth Development Community and Economic Development



For more on national trends in older populations, see the Census Bureau brief "The Older Population: 2020" at: https://www.census.gov/library/publications/2023/decennial/c2020br-07.html

ne Kentucky: By the Numbers Data Series provides access to	o resources and county data to support local decision makin	g. The entire series is available at <u>http://kybth.ca.uky.eau</u> .

	<u>County</u>	<u>State</u>
Population Ages 65 and over	1,414	806,757
Percent of the Total Population that are Ages 65 and over	16.1%	17.8%
Population Ages 65 and over by Age Group		
Ages 65-69	533	267,508
Ages 70-74	356	216,819
Ages 75-79	260	154,491
Ages 80-84	168	92,064
Ages 85 and over	97	75,875
Distribution of Ages 65 and over by Sex		
Percent of Population Ages 65 and over		
Female	52.2%	55.0%
Male	47.8%	45.0%
Percent of Population Ages 85 and over		
Female	67.0%	64.1%
Male	33.0%	35.9%

These data are from the Census Bureau's 2023 Population Estimates.

Additional data are available at the Census Bureau's Population Estimates Program webpage at: <u>https://www.census.gov/programs-surveys/popest/data/tables.html</u>

Kentucky: By The Numbers is an Extension program in the Department of Community and Leadership Development at the University of Kentucky. For more information contact your local Cooperative Extension office or Dr. Julie N. Zimmerman, Professor of Rural Sociology, Department of Community and Leadership Development, 500 Garrigus Building, University of Kentucky, Lexington, KY 40546-0215. email: jzimm@uky.edu. The entire series is online at http://kybtn.ca.uky.edu

## Cooperative Extension Service

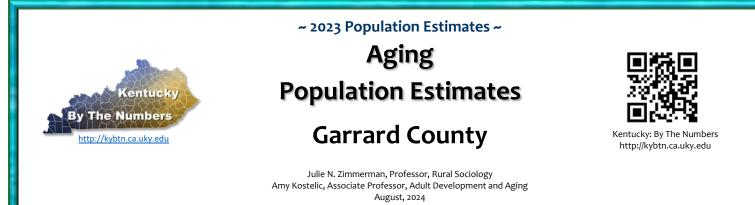
# MARTIN-GATTON COLLEGE OF AGRICULTURE, FOOD AND ENVIRONMENT

Educational programs of Kentucky Cooperative Extension serve all people regardless of economic or social status and will not discriminate on the basis of race, color, ethnic origin, national origin, creed, religion, political belief, sex, sexual orientation, gender identity, gender expression, pregnancy, marita status, genetic information, age, veteran status, physical or mental disability or reprisal or retaliation for prior civil rights activity. Reasonable accommodation of disability may be available with prior notice. Program information may be available in languages other than English. University of Kentucky, Kentucky State University, U.S. Department of Agriculture, and Kentucky Counties, Cooperating.



Disabilities accommodated with prior notification

Agriculture and Natural Resources Family and Consumer Sciences 4-H Youth Development Community and Economic Development



For more on national trends in older populations, see the Census Bureau brief "The Older Population: 2020" at: https://www.census.gov/library/publications/2023/decennial/c2020br-07.html

https://www.census.gov/hbrary/publications/2025/decen		
The Kentucky: By the Numbers Data Series provides access to resources and county data to support local decision n	naking. The entire series is available at <u>httr</u>	<u>://kybtn.ca.uky.edu</u> .
	<u>County</u>	<u>State</u>
Population Ages 65 and over	3,466	806,757
Percent of the Total Population that are Ages 65 and over	19.4%	17.8%
Population Ages 65 and over by Age Group		
Ages 65-69	1,205	267,508
Ages 70-74	877	216,819
Ages 75-79	645	154,491
Ages 80-84	398	92,064
Ages 85 and over	341	75,875
Distribution of Ages 65 and over by Sex		
Percent of Population Ages 65 and over		
Female	54 3%	55.0%

	54.5%	55.0%
Male	45.7%	45.0%
Percent of Population Ages 85 and over		
Female	68.0%	64.1%
Male	32.0%	35.9%

These data are from the Census Bureau's 2023 Population Estimates.

Additional data are available at the Census Bureau's Population Estimates Program webpage at: https://www.census.gov/programs-surveys/popest/data/tables.html

Kentucky: By The Numbers is an Extension program in the Department of Community and Leadership Development at the University of Kentucky. For more information contact your local Cooperative Extension office or Dr. Julie N. Zimmerman, Professor of Rural Sociology, Department of Community and Leadership Development, 500 Garrigus Building, University of Kentucky, Lexington, KY 40546-0215. email: jzimm@uky.edu. The entire series is online at http://kybtn.ca.uky.edu

#### Cooperative **Extension Service**

## MARTIN-GATTON COLLEGE OF AGRICULTURE, FOOD AND ENVIRONMENT

Educational programs of Kentucky Cooperative Extension serve all people regardless of economic or social status and will not discriminate on the basis of race, color, ethnic origin, national origin, creed, religion, political belief, sex, sexual orientation, gender identity, gender expression, pregnancy, marita status, genetic information, age, veteran status, physical or mental disability or reprisal or retaliation for prior civil rights activity. Reasonable accommodation of disability may be available with prior notice. Program information may be available in languages other than English. University of Kentucky, Kentucky State University, U.S. Department of Agriculture, and Kentucky Counties, Cooperating



Disabilitie ccommodated ith prior notification.

Agriculture and Natural Resources Family and Consumer Sciences 4-H Youth Development ommunity and Economic Development

Lexington, KY 40506